

SANT NISCHAL SINGH PUBLIC SCHOOL

LADWA (KURUKSHETRA)



HOLIDAY HOMEWORK

(2025-26)

CLASS - I

4




SANT NISCHAL SINGH PUBLIC SCHOOL

LADWA

Dear Parents

It's vacation time! Time to refresh yourself and visit new places. At the same time, we want our students to learn and explore more. So here we have fun filled holiday homework, It is a great time to learn and explore new things!!



- We believe that reading is a great way to improve your language skills, increase your attention span, and expand your vocabulary. Therefore, we encourage you to read as many books as you can during the vacations.
- Spending time in nature and with your elders can also be beneficial for your overall wellbeing. We recommend waking up early in the morning, going for a walk, and enjoying the fresh air.
- Staying hydrated and eating healthy food is crucial during summers. Therefore, we encourage you to drink plenty of water and eat a balanced diet.
- Integrating activities with your curriculum can help you understand the subject matter more deeply and recognize the relationship between different areas of study. Moreover, art integration projects carry marks, so it is essential to submit your work and projects in a neat and presentable manner before 10th July.
- > Holiday homework is available on school website. (www.snspsladwa.org)

We hope you have a fantastic summer vacation and take advantage of all the opportunities for learning and growth that it offers.

The School office will remain open from 9:30am to 1:30pm during Vacation.

Admissions are open: Nursery to Class IX & XI.

Note: Summer vacation commences from 26th May 2025, and the school will reopen on 4th July 2025.

Principal Mrs. Amarjit Kaur Sandhu





Holiday Homework (2025-26)

Class II

English

Do all the work in the notebook


Learn all the work done in the notebook.

Revise grammar chapter 1 to 4

Read chapter 3, 4 and underline all the difficult words and make 10

sentences from each chapter

Art integrated activity: Paste a picture of food and crops of Telangana and Haryana on A4 Sheet & Describe about it.



Write these Opposites Words in your English Notebook

Opposite Verbs

- 1. Accept Reject
- 2. Add Subtract
- 3. Advise Dissuade
- 4. Allow Forbid
- 5. Arrive Depart
- 6. Ascend Descend
- 7. Attack Defend
- 8. Begin End
- 9. Build Destroy
- 10. Buy Sell
- 11. Capture Release
- 12. Connect Disconnect
- 13. Create Destroy
- 14. Decrease Increase
- 15. Defend Attack
- 16. Demand Offer
- 17. Depart Arrive
- 18. Destroy Build
- 19. Divide Unite
- 20. Doubt Trust
- 21. Earn Spend
- 22. Embark Disembark
- 23. Employ Dismiss
- 24. Empty Fill
- 25. Encourage Discourage

- 26. Enter Exit
- 27. Expand Shrink
- 28. Fail Succeed
- 29. Fill Empty
- 30. Find Lose
- 31. Follow Lead
- 32. Gain Lose
- 33. **Give** Take
- 34. Grow Shrink
- 35. Hire Fire
- 36. Improve Worsen
- 37. Include Exclude
- 38. Join Separate
- 39. Laugh Cry
- 40. Lengthen Shorten
- 41. Love Hate
- 42. Move Remain
- 43. Pass Fail
- 44. Permit Prohibit
- 45. Reduce Increase
- 46. Remember Forget
- 47. Satisfy Dissatisfy
- 48. Start Finish
- 49. Win Lose
- 50. Accept Refuse

EVS

Read chapter 3, 4 thoroughly and underline the difficult words from the chapters and note down on a4 sheet.

Activity with fun :-

Roll no 1 to 12

Make your own first-aid box

Materials you'll need : shoebox, white chart, red colour and important medicines.

Steps:-

1)Take a shoebox and cover it with a white chart paper.

2) Make a Red Cross on it .

3) Keep bandages, scissor , band – aids, cotton, thermometer, hand sensitiser and important medicines inside it.

Roll no 13 to 24

Bird- themed paper collage:

Materials required: collect images of birds and butterfly from old magazine or newspaper.

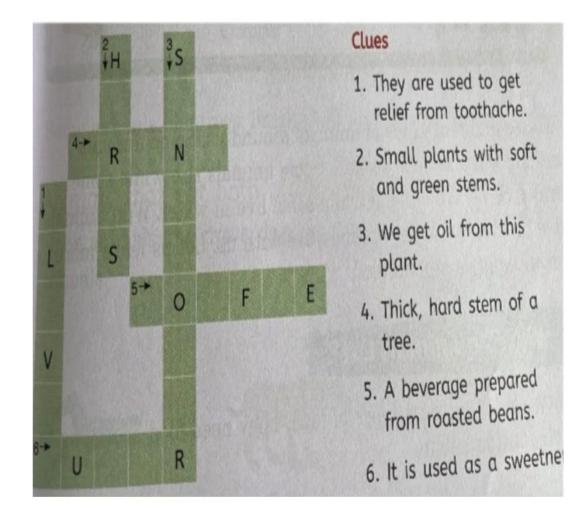
1)Tear strips of waste paper from a magazine

2) Arrange them so that they look like trees , branches and leaves

3) Now paste the bird cutout from the magazine or newspaper onto the paper.

4) Add other nature elements like butterfly, insects etc.

Complete the puzzle with the given clues:



Art

Do page No. 11, 26, 34, 38

Math

Prepare a seprate notebook for holiday homework.

1.Write Number name 951 to 999

2. Do 25 Sums of Addition (with carry)

3. Do 25 Sums of Subtraction (with borrow)

4. Do table 0 to 10

. Make a chart of tables 0 to 12 Roll no.1 to 12

. Make a chart of Odd and Even number Roll no 13 to 24

Activity:- Make a picture of five shapes colour it and write their name.

Art integrated project:- write the age of your family members in telangana language.

I.T

Do Revision of Chapter 1, 2 and 3.

Project Work: Note: Make your Scrap file beautiful in Artistic way (Cover & Introduction Page)

*Draw and colour the input and output devices and paste them in your scrap file.

*Draw and Colour the Input, processing and output (IPO Cycle) and paste them in scrap file (Any two)

Hindi

1. पाठ - 5,6 को पढ़कर और कठिन शब्दों को रेखाकित करके उनसे दस - दस वाक्य बनाइए।(Separate Note book)

2 अपनी हिंदी पाठ्यपुस्तक में से दस सुलेख लिखिए । (Separate Note book

3. हिन्दी व्याकरण पेज न: 32,73,74 पर दिए गए कार्य को पूरा कीजिए॥

4 अपने पापा या दादा जी के जन्मदिन के लिए एक कार्ड बनाइए और उस पर अच्छा - सा संदेश लिखिए।

5 कक्षा में अब तक करवाए गए कार्य को याद कीजिए।